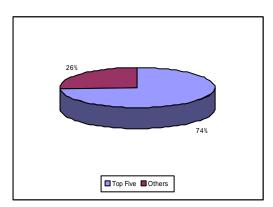
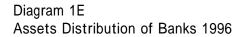


Diagram 1D

Diagram 1F Assets: Shares of Top Five 1983





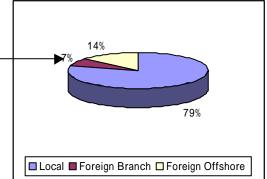


Diagram 1G Assets: Shares of Tc 2000

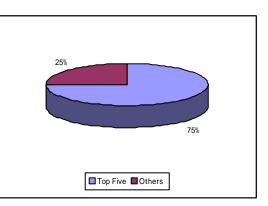
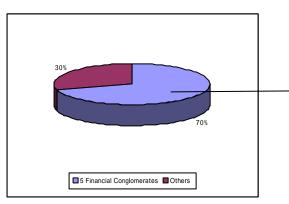
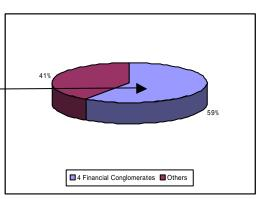
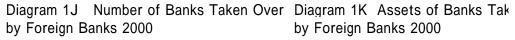


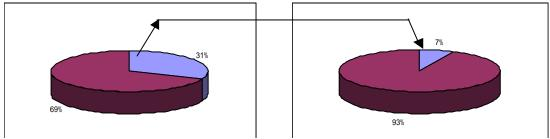
Diagram 1H Assets: Shares of 5 Financial Conglomerates in 1983

Diagram 11 Assets: Shares of 4 F Conglomerates in 2000









Number in Foreign-owned Others

93%

Assets in Foreign-owned Others



hore

p Five

inancial



(en Over



6